

Product Description

LF-GDE075YV024 series is a 75W constant voltage LED driver with 0-10V/PWM/Rx dimming function. Input voltage: 220-240VAC; rated output voltage: 24V; rated output current: 3.125A. It is a reliable constant voltage LED driver with high efficiency and low THD, suitable for indoor LED strip.

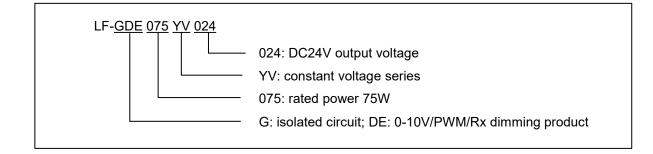
Features

- IP20
- Suitable for Class II light fixtures
- Built-in active power factor correction function
- 0-10V/PWM/Rx dimming, dimming depth: 0.5%
- Flicker free
- Small size; high efficiency (typical value ≥88%)
- All-round protections: over voltage, over load, short circuit
- 5-year warranty (Please refer to the warranty condition.)

Applications

- LED strip
- Luminous character
- Light box

Naming



A S O O O B AN C

₩ @ (€ CB 🙆



Electrical Characteristics

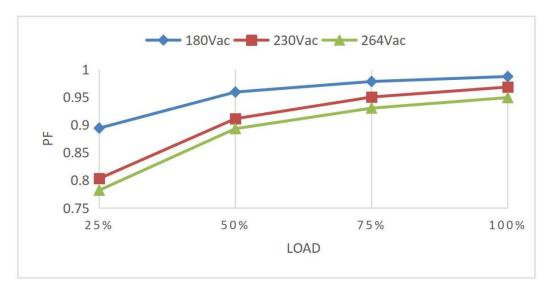
Model		LF-GDE075YV024				
Output	Output Voltage	24Vdc				
	Output Current	0-3.125A				
	Output Power	75W max @220-240Vac				
	Flicker Index	IEC-Pst≤1, CIE SVM≤0.9, Modulation Depth≤1%, meet with flicker free standard (IEEE Std 1789-2015)				
	Ripple Voltage	240mV max				
	Voltage Tolerance	±2%				
	Temperature Drift	±5%				
	Start-up Time	<1S @230Vac				
	Input Voltage	220-240Vac (voltage limit: 198-264Vac)				
	DC Input Voltage	282-340Vdc (voltage limit: 255-373Vdc)				
	Input Frequency	47Hz-63Hz				
	Input Current	0.6A Max.				
	Power Factor	≥0.95@230Vac (full load)				
	THD	≤15%@230Vac (full load)				
Input	Efficiency	≥88%@230Vac (full load)				
	Inrush Current	≤50A & 150uS @230Vac				
	Load Quantity Carried by the Circuit Breaker	Circuit Breaker Model	B10	C10	B16	C16
		Quantity (pcs)	11	11	17	17
	Leakage Current	≤0.5mA				
	Standby Power Consumption	≤1.5W@230Vac				
Protection	Open Circuit	<30V				
Characteristics	Short Circuit	Hiccup mode (auto-recovery)				
Environment Descriptions	Operating Temperature	-20℃~+45℃				
	Operating Humidity	20-90%RH (no condensation)				
	Storage Temperature/ Humidity	-40℃~+ 80℃ (six months under class I environment); 10-95%RH (no condensation)				
	Atmospheric Pressure	86KPa~106KPa				



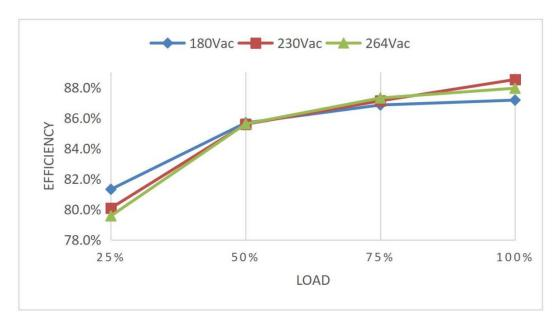
	Certifications	ENEC, CE, CB, RCM, CCC	
Safety and Electromagnetic	Withstanding Voltage	I/P-O/P: 3.75KV, 5mA, 60S	
	Insulation Resistance	I/P-O/P: >100MΩ @500Vdc	
	Safety Standards	ENEC: EN61347-1:2015, EN 61347-2-13:2014/A1:2017,	
		EN 62384: 2016/A1:2009	
		CE-LVD: EN 61347-2-13:2014/A1:2017, EN 61347-1:2015,	
		EN 62493:2015	
Compatibility		CB: IEC 61347-1:2015,IE61347-2-3:2014,	
		IEC 61347-2-13:2014/AMD1:2016	
		SAA: AS 61347.2-13:2018	
		CCC: GB19510.1-2009, GB19510.14-2009	
		CE-EMC/RCM: EN55015,EN61000-3-2,EN61000-3-3	
	EMI	CCC: GB/T17743,GB17625.1,GB17625.2	
	EMS	CE-EMC/RCM: EN61000-4-2,3,4,5,6,11	
		CCC:GB/T17626.2,3,4,5,6,11	
	IP Rating	IP20	
Others	RoHS	RoHS 2.0 (EU) 2015/863	
	Warranty Condition	5 yrs (Tc≤79℃)	
		ded that customer should install overvoltage and undervoltage protection urge protection devices in the power supply circuits of the light fixtures to before connecting to electricity.	
Remarks	2. The PC cover, casing, end caps and other parts of the LED driver inside the LED light fixture must conform to UL94-V0 flammability standard or above.		
	3. As an accessory, the LED driver is not the only factor determining the EMC performance of the LED light fixture. The structure and the wiring of the light fixture are also relevant. Thus it's strongly recommended the LED light fixture manufacturer should re-confirm the EMC of the whole LED light fixture.		
	under the cor	rise stated, the parameters of PF, THD and efficiency are test results inditions of ambient temperature of 25 \pm 5 $^\circ\!C$, humidity of 50%, input Vac and full load.	



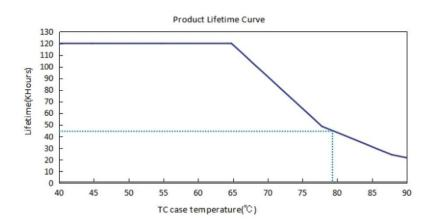
■ PF Curve



Efficiency Curve



■ Lifetime Curve





Operations of Dimming


Definitions of Input/Output Terminals

INPUT	

AC-L	AC live wire input
AC-N	AC neutral wire input

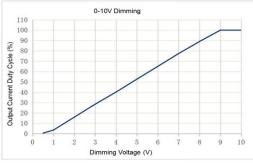
OUTPUT		
LED+	Positive electrode output of driver	
LED-	Negative electrode output of driver	
DIM-	Negative electrode input of 0-10V/PWM/Rx dimming	
DIM+	Positive electrode input of 0-10V/PWM/Rx dimming	

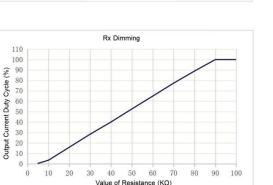
Wiring Diagram

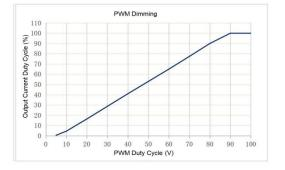


Operations of 0-10V, PWM and Rx dimming

- Connect the 0-10V, PWM or Rx signal to the DIM terminals.
- In 0-10V dimming mode, when the input voltage≤0.3V, the light will be turned off. when the input voltage≥0.5V, the light will be turned on.
- PWM signal range: 500-3000 (Hz); amplitude: 10 (V)
- Rx range: 0-100KΩ
- DIM+/- (no signal connection): 100% rated current
- The minimum dimming depth is about 0.5% (output duty cycle)



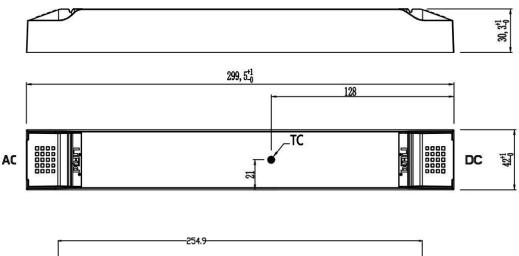






INPUT _**ឺF**ūď Preparation for OUTPUT I LED Driver Model: LF-GDE075YV024 AC-L AC-N input and output LED+ LED-Input: 220-240V ~ 50/60Hz Max.0.6A 7.5mm 0.75-1.5 □ Output Voltage:24V === Prated:max.75W 0.75-2.5 🗆 Dimmable Dimmable _____0.1%-100% I rated: 0-3.125A 🗆 SELV CE 💩 X • ∰~@ DIM-DIM+ PF:>0.95 ta:45°C tc:90°C For Australia and New Zealand, the marking label with 0.75-1.5 🗆 Control Mode:0-10V&Resistance&PWM Dimming Range:0%-100% For LED modules only www.lifud.com Made in China

Dimensions (unit: mm)





Packaging Specification

Model	LF-GDE075YV024
Packaging Box Size	400*310*170 mm (L*W*H)
Quantities	11 pcs/layer; 3 layers/ctn; 33 pcs/ctn
Weights	330 g/pc; 11.9 kg/ctn



Transportation & Storage

Transportation

- Suitable transportation means: vehicles, boats and aircraft.
- During transportation, there should be awnings for rain protection and sun protection. Civilized loading and unloading are required. There should be no severe vibration or impact.

Storage

• Storage in accordance with the provisions of the Class I environment. For products which have been stored for more than six months, they mustn't be used until they pass the re-inspection.

Attention

- Please use this product according to its specifications otherwise there may be malfunction.
- Use light fixtures that have not been certified or are not compatible with the LED drivers may cause fire or other hazards.
- Man-made damage, any use beyond the specification and non-original-factory modification are not covered by warranty.

Remark: The final interpretation right of the contents of this data sheet belongs to Lifud Technology Co., Ltd.