

### **Product Description**

LF-GDE150YV024 series is a 150W constant voltage LED driver with 0-10V/PWM/Rx dimming function. Input voltage: 220-240VAC; rated output voltage: 24V; rated output current: 6.25A. It is a reliable constant voltage LED driver with high efficiency and low THD, suitable for indoor LED strip.

#### **Features**

- IP20
- Suitable for Class II light fixtures
- Built-in active power factor correction function
- 0-10V/PWM/Rx dimming, dimming depth: 0.5%
- Flicker free
- Small size; high efficiency (typical value ≥93%)
- All-round protections: over temperature, over voltage, over load, short circuit
- 5-year warranty (Please refer to the warranty condition.)

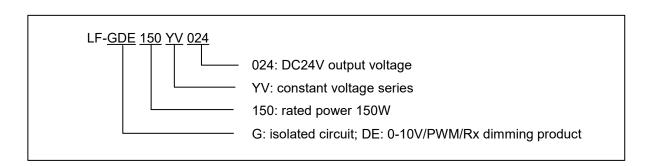


# **Applications**

- LED strip
- Luminous character
- Light box



# **Naming**





# **Electrical Characteristics**

Model		LF-GDE150YV024				
	Output Voltage	24Vdc				
Output	Output Current	0-6.25A				
	Output Power	150W max @220-240Vac				
	Flicker Index	IEC-Pst≤1, CIE SVM≤0.9, Modulation Depth≤1%, meet with flicker free standard (IEEE Std 1789-2015)				
	Ripple Voltage	240mV max				
	Voltage Tolerance	±2%				
	Temperature Drift	±5%				
	Start-up Time	<1S @230Vac				
	Input Voltage	220-240Vac (voltage limit: 198-264Vac)				
	DC Input Voltage	282-340Vdc (voltage limit: 255-373Vdc)				
	Input Frequency	47Hz-63Hz				
	Input Current	1A Max.				
	Power Factor	≥0.95@230Vac (full load)				
	THD	≤10%@230Vac (full load)				
Input	Efficiency	≥93%@230Vac (full load)				
	Inrush Current	≤73A & 220uS @230Vac				
	Load Quantity Carried by the Circuit Breaker	Circuit Breaker Model	B10	C10	B16	C16
		Quantity (pcs)	5	6	8	10
	Leakage Current	≤0.7mA				
	Standby Power Consumption	≤1W@230Vac				
	Open Circuit	<33.6V				
Protection Characteristics	Over Temperature	No output (auto-recovery)				
	Short Circuit	Hiccup mode (auto-recovery)				
	Operating Temperature	-20℃~+50℃				
Environment Descriptions	Operating Humidity	20-90%RH (no condensation)				
	Storage Temperature/ Humidity	-40°C~+ 80°C (six months under class I environment); 10-90%RH (no condensation)				
	Atmospheric Pressure	86KPa~106KPa				



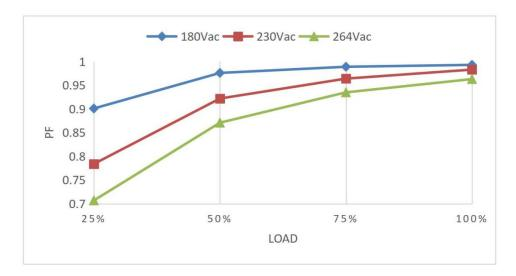
# LF-GDE150YV024 Constant Voltage 0-10V/PWM/Rx Dimming Flicker-Free LED Driver

	Certifications	ENEC, CE, CB, RCM, SAA, CCC	
	Withstanding Voltage	I/P-O/P: 3.75KV, 5mA, 60S	
	Insulation Resistance	I/P-O/P: >100MΩ @500Vdc	
		ENEC: EN61347-1:2015, EN 61347-2-13:2014/A1:2017,	
	Safety Standards	EN 62384: 2016/A1:2009	
Safety and		CE-LVD: EN 61347-2-13:2014/A1:2017, EN 61347-1:2015,	
Electromagnetic		EN 62493:2015	
Compatibility		CB: IEC 61347-1:2015,IE61347-2-3:2014,	
		IEC 61347-2-13:2014/AMD1:2016	
		SAA: AS 61347.2-13:2018	
		CCC: GB19510.1-2009, GB19510.14-2009	
	- NAI	CE-EMC/RCM: EN55015,EN61000-3-2,EN61000-3-3	
	EMI	CCC: GB/T17743,GB17625.1,GB17625.2	
	EMC	CE-EMC/RCM: EN61000-4-2,3,4,5,6,11	
	EMS	CCC:GB/T17626.2,3,4,5,6,11	
	IP Rating	IP20	
Others	RoHS	RoHS 2.0 (EU) 2015/863	
	Warranty Condition	5 yrs (Tc≤85.5℃)	
	It is recommended that customer should install overvoltage and undervoltage protection devices and surge protection devices in the power supply circuits of the light fixtures to ensure safety before connecting to electricity.		
	2. The PC cover, casing, end caps and other parts of the LED driver inside the LED light fixture must conform to UL94-V0 flammability standard or above.		
Remarks	3. As an accessory, the LED driver is not the only factor determining the EMC performance of the LED light fixture. The structure and the wiring of the light fixture are also relevant. Thus it's strongly recommended the LED light fixture manufacturer should re-confirm the EMC of the whole LED light fixture.		
	4. Unless otherwise stated, the parameters of PF, THD and efficiency are test results under the conditions of ambient temperature of 25 $\pm$ 5°C, humidity of 50%, input voltage of 230Vac and full load.		

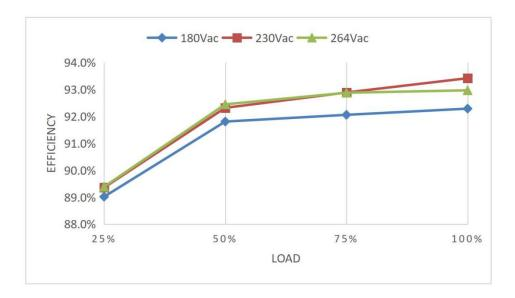


#### **Characteristic Curve**

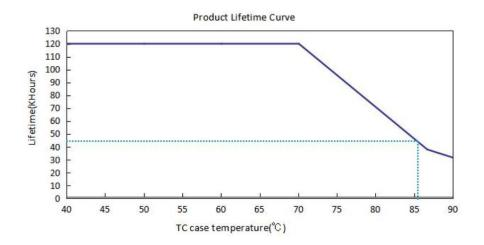
#### **■ PF Curve**



#### **■** Efficiency Curve



#### **■** Lifetime Curve





#### **Operations of Dimming**

#### ■ Definitions of Input/Output Terminals


П	N	Ы	IJ	Т

AC-L	AC live wire input
AC-N	AC neutral wire input

#### **OUTPUT**

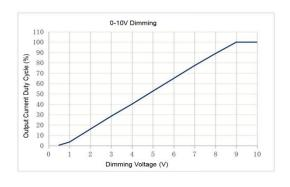
LED+	Positive electrode output of driver
LED-	Negative electrode output of driver
DIM-	Negative electrode input of 0-10V/PWM/Rx dimming
DIM+	Positive electrode input of 0-10V/PWM/Rx dimming

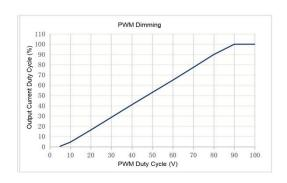
#### **■** Wiring Diagram

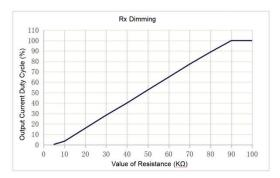


#### ■ Operations of 0-10V, PWM and Rx dimming

- Connect the 0-10V, PWM or Rx signal to the DIM terminals.
- In 0-10V dimming mode, when the input voltage≤0.3V, the light will be turned off. when the input voltage≥0.5V, the light will be turned on.
- PWM signal range: 500-3000 (Hz); amplitude: 10 (V)
- Rx range: 0-100ΚΩ
- DIM+/- (no signal connection): 100% rated current
- The minimum dimming depth is about 0.5% (output duty cycle)

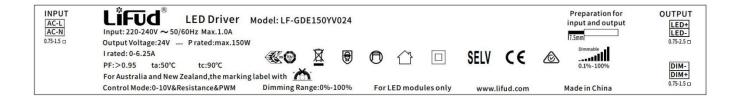




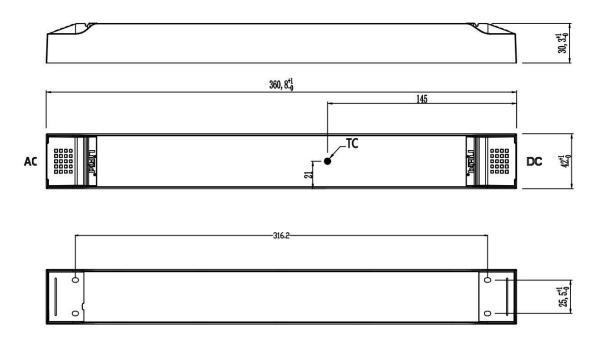




#### Label



# Dimensions (unit: mm)



# **Packaging Specification**

Model	LF-GDE150YV024
Packaging Box Size	385*285*210 mm (L*W*H)
Quantities	6 pcs/layer; 5 layers/ctn; 30 pcs/ctn
Weights	360 g/pc; 11.8 kg/ctn

# LF-GDE150YV024 Constant Voltage 0-10V/PWM/Rx Dimming Flicker-Free LED Driver

# **Transportation & Storage**

#### **■** Transportation

- Suitable transportation means: vehicles, boats and aircraft.
- During transportation, there should be awnings for rain protection and sun protection. Civilized loading and unloading are required. There should be no severe vibration or impact.

#### **■** Storage

• Storage in accordance with the provisions of the Class I environment. For products which have been stored for more than six months, they mustn't be used until they pass the re-inspection.

#### **Attention**

- Please use this product according to its specifications otherwise there may be malfunction.
- Use light fixtures that have not been certified or are not compatible with the LED drivers may cause fire or other hazards.
- Man-made damage, any use beyond the specification and non-original-factory modification are not covered by warranty.

Remark: The final interpretation right of the contents of this data sheet belongs to Lifud Technology Co., Ltd.

