

Product Description

LF-GOE025YF/YE(E) is a 25W LED driver owning 2 versions: 0-10V/PWM/Rx dimmable version LF-GOE025YF(E) & non-dimmable version LF-GOE025YE(E). Its rated input voltage ranges from 220 to 240Vac; voltage limit: 180-264Vac. This driver features new casing design and is suitable for street light, tunnel light and various lighting projects. Besides, it has all-round protections, including surge protection, over voltage protection, short circuit protection and over temperature protection, which greatly improves the product stability. There is a potentiometer on the side that helps to adjust the output current (power) of the driver.

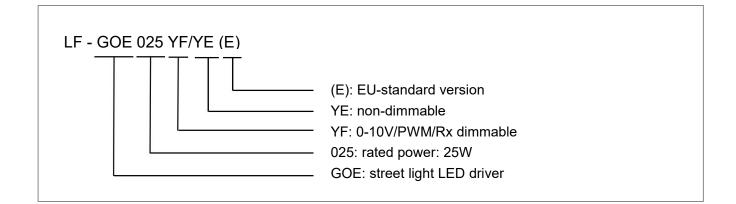
Features

- High efficiency up to 88%
- Output current adjustable via potentiometer
- 0-10V/PWM/Rx dimmable (YF)
- Surge protection: L-N 6kV, L/N-GND 10kV
- All-round protections: over temperature protection, over voltage protection, short circuit protection + IP67
- 5-year warranty (please refer to the warranty description)

Applications

- Street light
- Tunnel light

Product Naming









Electrical Characteristics

Full Model Number		LF-GOE025YF(E)	LF-GOE025YE(E)		
Output		44-52Vdc (LED)			
	Output Voltage	27-54Vdc (LED) for CCC certified only			
	Output Current	350mA-520mA (the potentiometer is beside the mark of IO ADJ)			
	Output Power	25W max @220~240Vac			
	Linear Adjustment Rate	±5% @full load			
	Load Adjustment Rate	±8% @full load			
	Temperature Drift	±5% @Ta-40℃~+60℃			
	Start-up Time	<0.5S@230Vac			
	Input Voltage	220~240Vac (voltage limit: 180-264Vac), 311~339Vdc			
	Input Current	0.5A max.			
Input	Power Factor	≥0.95/230Vac @52Vdc 480mA			
input	THD	≤15%/230Vac @52Vdc 480mA			
	Efficiency	≥88%/230Vac @52Vdc 480mA			
	In-rush Current	<80A/700uS @230Vac			
Protection Characteristics	Open Circuit Protection	Open-circuit voltage ≤60Vdc			
	Short Circuit Protection	Hiccup mode (auto-recovery)			
Environment Descriptions	Working Temperature	-40℃~+60℃			
	Working Humidity	0-95%RH (no condensation)			
	Storage Temperature/	-40 $^\circ\!\!\mathrm{C}$ ~+80 $^\circ\!\!\mathrm{C}$ (six months under class I environment);			
	Humidity	0-95%RH (no condensation)			
	Atmospheric Pressure	86~106kPa			



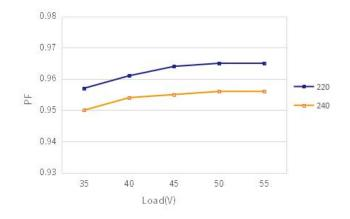


	Certification	Complies with CE		
	Withstanding Voltage	I/P-O/P: 3.75kVac, <5mA 60S; I/P-FG: 1.6kVac, <5mA 60S;		
		O/P-FG: 0.5kVac, <5mA 60S		
Safety and	Insulation Resistance	I/P-O/P: 500VDC, >100MΩ		
Electromagnetic Compatibility	Safety Standard	EN 61347-2-13: 2014/A1: 2017, EN 61347-1: 2015, EN 62384: 2016 IEC 61347-1: 2015, IE61347-2-3: 2014, IEC 61347-2-13: 2014, GB19510.1-2009, GB19510.14-2009		
	EMI	EN55015, CLASS B		
	EMS	Complies with IEC61000-4-2, 3, 4, 5 (DM 6kV, CM 10kV), 6, 8, 11, 12; IEC61547		
	IP Rating	IP67		
Others	RoHS	RoHS 2.0 (EU) 2015/863		
	Warranty	5 years (Tc ≤80°C)		
	1. It is recommended that customer should install protection devices for surge, for over voltage and for undervoltage to ensure safety before connecting to electricity.			
Remarks	2. As an accessory, the LED driver is not the only factor determining the EMC performance of the LED light fixture. The structure and the wiring of the light fixture are also relevant. Thus it's strongly recommended the LED light fixture manufacturer re-confirms the EMC of the whole LED light fixture.			
	3. It is suggested that user use slotted screwdriver or Philips to adjust the output current of LED driver in case that the potentiometer is damaged. (the screwdriver should have good insulation at the head, body and handle, and the screwdriver with a 2mm head is well-advised as well. What's more, please pay attention that the intensity of torque not exceed 0.5KN.m).			
	4. The total output power of the light fixture should NOT exceed the maximum rated ou power of the driver.			
	5. When using the version complying with ErP2019, please pay attention that only the dimmer or the dimming system that cannot be dimmed to off be available so as to ensure that the LED driver does not enter the standby mode.			

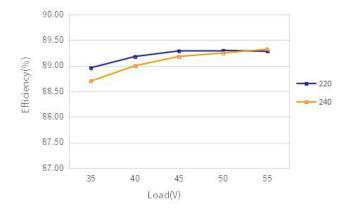


Characteristic Curves

PF Curve



Efficiency Curve



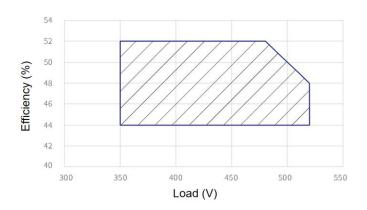
Load Derating Curve



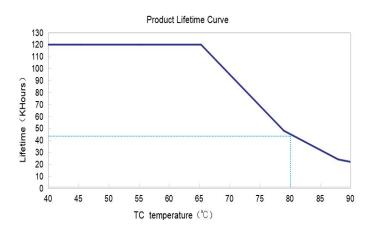




Power Curve

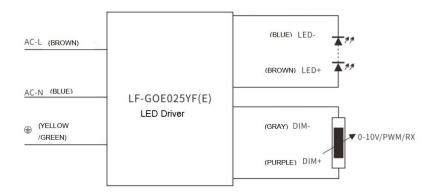


Lifetime Curve



Dimming Instructions

Dimming Diagram





0-10V, PWM & RX Dimming Operations

- Connect the 0-10V, PWM or Rx signal to the DIM terminal.
- In 0-10V dimming mode, when the input voltage is less than 0.3V, the light turns off; when it's more than 0.5V, the light turns on.
- Minimum dimming depth of 0.5-10V: 10%
- PWM dimming depth: 10% (typical value)
- PWM signal requirement : 400-3000 (Hz); amplitude: 10(V)
- Rx range: 0-100KΩ

20% 10% 0%

0K 10K

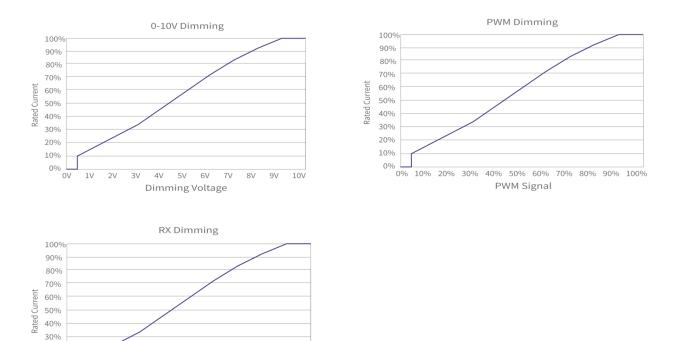
20K 30K

40K 50K 60K 70K 80K

Dimming Resistance

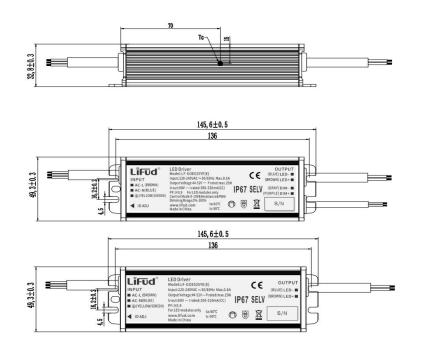
90K 100K

• DIM+/- (no signal connection): 100% rated current





Structure & Dimensions (unit: mm)



Input			Output			Dimming		
Wire			Wire			Wire		
Length	Peeled	Tinned	Length	Peeled	Tinned	Length	Peeled	Tinned
(mm)	(mm)	(mm)						
300	40	10	220	36	6	200	40	10

Input wire: 3*1mm² Ø7.2±1mm; dimming wire: 2*22AWG Ø5.0±1mm; output wire: 2*1mm² Ø6.8±1mm

Packaging Specifications

Model	lodel LF-GOE025YF/YE(E)	
Carton	400*325*140mm (L*W*H)	
Quantity	8 pcs/layer; 2 layers/ctn; 16 pcs/ctn	
Weight	0.41±0.1 kg /pc; 7±1.6 kg/ctn	

Transportation & Storage

- Transportation
- Suitable transportation means: vehicles, boats and aircraft.
- During transportation, there should be awnings for rain protection and sun protection. Civilized loading and unloading are required. There should be no severe vibration or impact.

Storage

 Storage in accordance with the standard of GB 3873-83. For products which have been stored for more than 1 year, they mustn't be used until they pass the re-inspection.

Attention

- Please use this product according to its specifications otherwise there may be malfunction.
- Use light fixtures that have not been certified or are not compatible with the LED drivers may cause fire or other hazards.
- Man-made damage, any use beyond the specification and non-original-factory modification are not covered by warranty.

Remark: The final interpretation right of the contents of this data sheet belongs to Lifud Technology Co., Ltd.