

Features

- Supports Triac dimming; compatible with trailing edge dimmers
- Smooth dimming
- · Isolated design; flicker free
- · Over voltage protection available
- Suitable for Class II light fixtures; IP20
- 5-year warranty (please refer to the warranty condition)





Applications

· Indoor office lighting · decorative lighting · commercial lighting · residential lighting

Descriptions

LF-BAT012-xxxx-40 is a 12W constant current Triac dimmable LED driver. Its input voltage ranges from 220 to 240Vac and output current: 300mA (200mA and 250mA are selectable).

Product Model

Lifud Technology Co., Ltd.



■ Electrical Characteristics

Model		LF-BAT012-xxxx-40						
Output Voltage		25-40V						
Output	Output Current	200mA 250mA			300mA			
	Flicker Index	IEC-Pst≤1, CIE-SVM≤0.4 Complies with IEEE Std 1789-2015						
	Current Tolerance	±10% ±10% ±7%						
	Temperature Drift	$\pm 10\%$						
	Startup Time	<0.5S						
	Input Voltage	220-240Vac (voltage limit: 198-264Vac)						
	DC Input Voltage	180-280Vdc						
	Input Frequency	47Hz-63Hz						
	Input Current	0.09A max.						
	PF	≥0.9						
Input	THD	≤25%						
	Efficiency	≥81%						
	Inrush Current	≤10A&50uS						
	Loading Quantities	Model	B10		C10	B16		C16
	of Circuit Breaker	Quantity (pcs)	80		80	128		128
	Leakage Current	≤0.7mA						
Protections	Open Circuit	<59V						
Protections	Short Circuit	No damage (auto-recovery)						
	Operating Temperature	-20°C - +60°C						
	Operating Humidity	20-90%RH (without condensation)						
Environment Descriptions	Storage Temperature/ Humidity	-30°C - +80°C (6 months in Class I environment); 10-90%RH (without condensation)						
	Atmospheric Pressure	86-106kPa						
	Certifications	TUV-ENEC, CE, CB, SAA, RCM, CCC						
	Withstanding Voltage	I/P-O/P: 3.75kV 5mA 60S						
	Insulation Resistance	I/P-O/P: >100MΩ@500Vdc						
Safety and EMC	Safety Standards	ENEC: EN 61347-2-13: 2014+A1: 2017, EN 61347-1: 2015+A1: 2021, EN IEC 62384:2020. CE-LVD: EN 61347-2-13: 2014+A1: 2017, EN 61347-1: 2015+A1: 2021. CB: IEC 61347-1: 2015, IEC 61347-1: 2015/AMD1: 2017, IEC 61347-2-13: 2014 IEC 61347-2-13: 2014/AMD1:2016. SAA: AS61347.2-13: 2018 CCC: GB19510.1-2009, GB19510.14-2009						
	EMI	CE-EMC/RCM: EN55015, EN61000-3-2, EN61000-3-3 CCC: GB/T17743, GB17625.1, GB17625.2						
	EMS	CE-EMC/RCM: EN61000-4-2, 3, 4, 5 (lightning strike: L-N: 1kV), 6, 11 CCC: GB/T17626.2, 3, 4, 5 (lightning strike: L-N: 1kV), 6, 11						



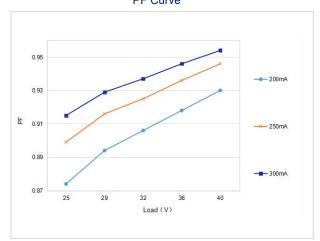
■ Electrical Characteristics

	IP Rating	IP20			
Other Parameters	RoHS	RoHS 2.0 (EU) 2015/863			
	Warranty	5 years (Tc ≤86°C)			
	Noise Level	≤25dBA (this data is measured in a soundproof room and the noise collector should be 10CM away from LED driver)			
Testing Equipment	Digital power meter: CHROMA66202, oscilloscope: Tektronix DP03014, DC electronic load: M9712B, LED board, constant temperature and humidity chamber; Everfine EMS61000-5B; Everfine EMS61000-4A, spectroanalyzer: KH3935, hi-pot tester: TH9201B, flicker tester (flicker-free coefficient test) 60N-01, etc.				
Testing Remark	If there are no special remarks, the above parameters are tested at the ambient temperature of 25°C, humidity of 50%, full load and input voltage of 230Vac.				
Additional Remarks	 It is recommended that user install the over voltage protection, under voltage protection and surge protection devices in the power supply circuits of light fixtures to ensure electricity safety. The LED driver used in combination with the end device is one of the accessories of the whole light fixture, and the EMC of the whole light fixture is not only susceptible to the driver itself, but to the LED light fixture and the whole light fixture's wiring. Thus, the manufacturer of LED light fixture should reconfirm the EMC of the whole light fixture before the whole light fixture is finished. The test conditions of the circuit breaker configuration quantity are the same as those of the inrush current. Lifud reserves the right to interpret any of the above parameters. 				

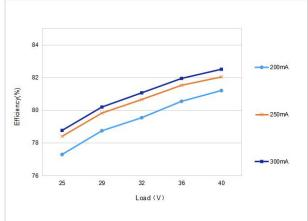


■ Product Characteristic Curves

PF Curve



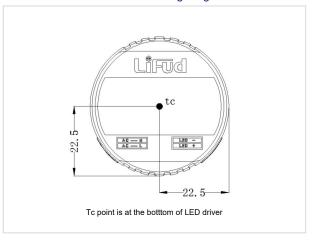
Efficiency Curve



Lifetime Curve



Tc Point Testing Diagram



■ Product Wiring Definition

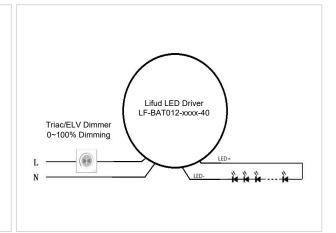
Function	Wiring Type	No.	Sectional Area	Color	Exposed Length
AC-L	Double-insulated Teflon wire	18AWG	0.75mm²	Brown	200mm
AC-N	Double-insulated Teflon wire	18AWG	0.75mm²	Blue	200mm
LED+	Single-insulated Teflon wire	20AWG	0.5mm²	Red	200mm
LED-	Single-insulated Teflon wire	20AWG	0.5mm²	Black	200mm



■ Dimming Operation Instructions

Triac Dimming Operations

- Connect AC live wire to input wire of dimmer and output wire of dimmer to AC-L wire of LED driver
- · Connect AC neutral wire to AC-N wire of LED driver
- Dimming range: 0-100%



Wiring Diagram of Triac Dimming

■ Label

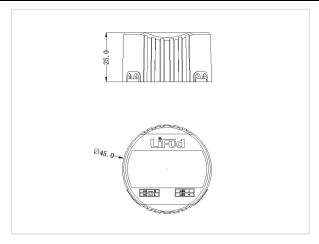




■ Structure and Dimensions (unit: mm)

Appearance and dimensions

Model	Overall Appearance Dimension (D*H)	Distance Between 2 Positioning Holes	Diameter of Positioning Hole
LF-BAT012-xxxx-40	45*25 mm	1	/



■ Packaging Specifications

Model	LF-BAT012-xxxx-40		
Carton Size	385*285*210 mm (L*W*H)		
Quantity	30 pcs/layer; 6 layers/ctn; 180 pcs/ctn		
Weight	0.08 kg/pc; 15.18 kg/ctn		



■ Transportation and Storage

1. Transportation

- · Suitable transportation means: vehicles, boats and aeroplanes.
- In transit, it is necessary to prepare awnings for rain or sun protection. Moreover, please keep civilized loading and unloading to prevent the vibration or impact of LED driver as much as possible.

2. Storage

The storage of LED driver shall conform to the standard of Class I environment. When using LED drivers which
have been stored for more than 6 months, please re-test them firstly. Do not use them unless they are tested
to be qualified.

Cautions

- Please use Lifud LED driver according to its parameters in the specification, otherwise the LED driver may malfunction.
- Using any incompatible light fixtures or those that have not been certified may cause fire, explosion or other
- · Man-made damage is beyond the scope of Lifud warranty service.

Remark: Lifud Tecnology Co., Ltd. reserves the right to interpret any contents of this specification.